Alloy Sign System











Our Alloy system provides an economical sign solution for customers who want a modern, industrial style that will last the test of time. The fabricating method we use is environmentally friendly. The system offers many enduser updatable sign types.

The Alloy system has a maximum size of 24" x 48". Available sign types are:

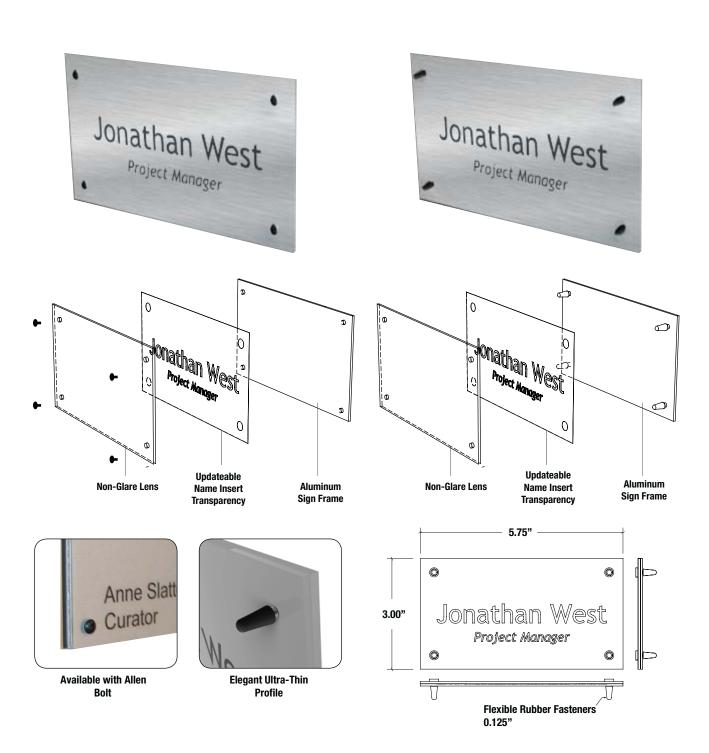
- ADA & Code-Compliant Room Signs
- Wall-Mount Directionals & Directories
- Flag-Mounts
- Suspended Double-Sided
- Cubicle & Workspace Options

The end-user has the ability to make simple changes and updates to room/cubicle signs with the use of transparencies and any desktop printer. The end-user updatable Alloy signs use either our Snap-In-Place lens fixture (patent pending) or our Bolt-In-Place lens fixture. Changes to tactile only signs are made by replacing the sign.

The Alloy signs manufactured by Century Sign Builders are warranted for the life of the building. Should any Century Sign Builders' Alloy signs fail to perform to your expectations, we will replace them free of charge. It's that simple.

How It Works - Components

End-user updateable signage with Snap-in-place lens fixture (patent pending) or Bolt-in-place lens fixture.



ADA/Code Signage

A complete ADA & Building Code-Compliant solution.

Prices include all components. Design, installation/shipping fees are not included.



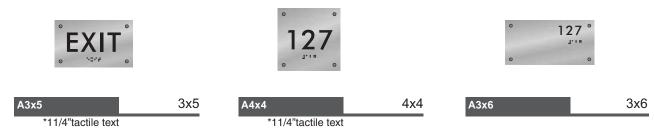
All tactile text is shown at 5/8" (except where noted*). All signs priced for 1/8" thick material.

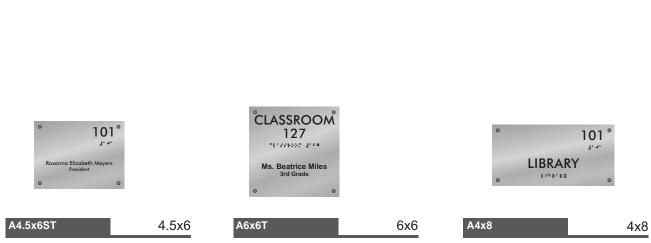
These signs are designed to comply with:

- Americans with Disabilities Act (ADA)
- Americans with Disabilities Act Guidelines (ADAG)
- American National Standards Institute (ANSI)
- International Building Code (IBC)

Finish options:

All signs will have a horizontal grain.





ADA/Code Signage

A complete ADA & Building Code-Compliant solution.

Prices include all components. Design, installation/shipping fees are not included.





All tactile text is shown at 5/8" (except where noted*). All signs priced for 1/8" thick material.





*3/4"tactile text



A8x8-RS	8x8
*1" tactile text	



8x8 A8x8



10x8 A10x8



10x8 A10x8ST



A10x8ST-SL 10x8

Updateable Insert size: 5x7



250

Engineering Division

Capital Projects & Development

Construction Management GIS & Technical Support

*shown with logo option

Traffic Operations

ADA/Code Signage

A complete ADA & Building Code-Compliant solution.

Prices include all components. Design, installation/shipping fees are not included.



All tactile text is shown at 5/8" (except where noted*). All signs priced for 1/8" thick material.



16x9.5 A16x9.5ST-SL



A11x8.5ST



11x8.5



15x8.5 A15x8.5-DOC



A10.5x11-DOC *No tactile text



A18x12

18x12





Our focus is to design Wayfinding that works for your audience and environment.

Prices include all components. Design, installation/shipping fees are not included.





(Shown hardware is special order)

- ← Classrooms 101-110
 - → Classrooms 111-120

A4x16 4x16



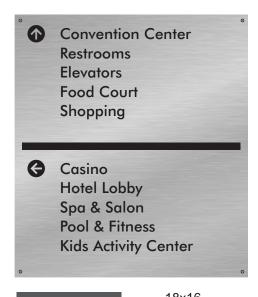
A6x16 6x16

A12x16

Patient Rooms 101-128
 Restrooms
 → Patient Rooms 129-138
 Family Practice Clinic
 ↑ Radiology
 Main Lobby

12x16

(3/4" text at actual size.)
3/4" text is visible from approximately 19 to 22 feet.*



A18x16 18x16



Medical Records Dept.

4x24 A4x24

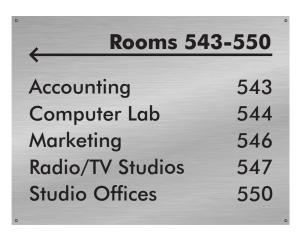
← Patient Rooms 109-128

→ Patient Rooms 129-138

6x24 A6x24

203-214 ← Classrooms Conference Rm. 215 Lecture Hall 216 Planetarium 222

A12x24 12x24



18x24 A18x24



(1 1/2" text at actual size.)

1 1/2" text is visible from approximately 31 to 36 feet.*

(2" text at actual size.)

2" text is visible from approximately 50 to 58 feet.*

Registration Dept.

A6x36

6x36



(3" text at actual size.)

3" text is visible from approximately 75 to 87 feet.*

Medical Records Department

A6x48

6x48

Accounting

A8x36

8x36

Video Edit Labs

A8x48

8x48



Alloy



- Retail Shops
- **●** Food Court

A12x36 12x36

- Planetarium
- Student Leadership

A12x48 12x48

Suspended

When wallspace is at a premium, a suspended sign can direct your audience through your building. Prices include all components. Design, installation/shipping fees are not included.





A6x24-SU

6x24

Accounting Dept.

A6x36-SU

6x36

Medical Records Department

A6x48-SU

6x48

Planetarium

Student Leadership

A12x48-SU

12x48



Directories & Directionals

A Client-Updateable Directory is the perfect solution for a situation requiring frequent changes. In most cases, a simple desktop printer and a box of 8.5 x 11 transparencies is all you need to update these signs.

Prices include all components. Design, installation/shipping fees are not included.



ADIR14x18.5ST

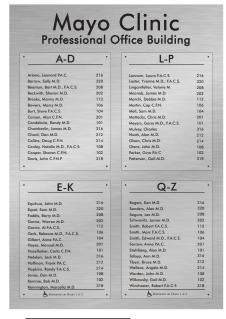
14x18.5



ADIR47x19T

47x19






ADIR28.5x19ST

28.5x19



Prices include all components. Design, installation/shipping fees are not included.

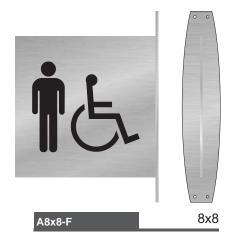




ADIR72x32ST 72x32





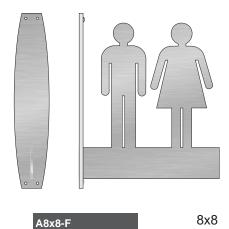




Benefits Dept.

A6x18-F

6x18



*Available for Restroom Icons only.




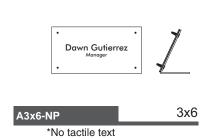
Workspace Options

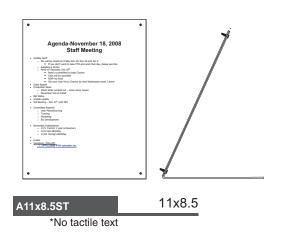
Our focus is to design Wayfinding that works for your audience and environment.

Prices include all components. Design, installation/shipping fees are not included.









• Dawn Gutierrez

A3X6-TM 3x6

A3X6-UTM 3x6





Deluxe Sign Package

Our focus is to design Wayfinding that works for your audience and environment. Prices include all components. Design, installation/shipping fees are not included.



3x6 A3X6-TM